

214 4th Street, E. Suite 200 St. Paul, MN 55101 651.266.2670 www.co.ramsey.mn.us


Approved Budget Appropriations 2014 - 2015



RAMSEY COUNTY REGIONAL RAILROAD AUTHORITY COMMISSIONERS

Rafael Ortega, Chair
Victoria Reinhardt, Vice Chair
Blake Huffman, Secretary
Toni Carter, Treasurer
Jim McDonough
Mary Jo McGuire
Janice Rettman

Timothy A. Mayasich, Director



Union Depot, Suite 200, 214 4th Street E St. Paul, Minnesota 55101 (651) 266-2760 / FAX (651) 266-2761

July 7, 2014

Ramsey County Regional Railroad Authority Commissioners 220 Ramsey County Courthouse Saint Paul, Minnesota 55102

Dear Commissioners:

Enclosed for your information is a copy of the two-year 2014 - 2015 Ramsey County Regional Railroad Authority budgets, as approved by the Commissioners of the Authority. A copy of the resolution adopting the budgets is also enclosed. The budget amount for 2014 is \$29,868,241. The tax levy for 2014 is \$19,053,307.

The budget amount for 2015 is \$22,450,735.

Projects to be undertaken by the Regional Railroad Authority in 2014 and 2015 are:

- 1. Managing the renovation and reconstruction of the Union Depot as a multi modal transit hub.
- 2. Managing the operating of the Union Depot.
- 3. Managing the operation of the Union Depot Railroad.
- 4. Partnering on the Green Line (Central Corridor Light Rail Transit) Project.
- 5. Participating on the Minnesota High Speed Rail Commission to bring high speed rail to Minnesota and the Union Depot.
- 6. Participating with the Minnesota Department of Transportation in work on high speed rail and a second train frequency between the Twin Cities and Chicago.
- 7. Managing the Riverview Pre-Project Development Study and staffing the Riverview Corridor Policy Advisory Committee.

- 9. Managing the Rush Line Pre-Project Development Study and staffing the Rush Line Corridor Task Force.
- 10. Participating in the Red Rock Corridor Commission and analysis of transit service improvements from Hastings to St. Paul and Minneapolis.
- 11. Participating in work on the Robert Street Corridor Alternatives Analysis.
- 12. Continuing to build working relationships with business, federal, state, metropolitan and local government agency officials and staff on transit issues.
- 13. Communicating transit needs to Congress, Legislature and others.
- 14. Seeking funding for transit projects in Ramsey County.
- 15. Participating in the Counties Transit Improvement Board.
- 16. Managing right of way owned by the Regional Railroad Authority in Roseville, St. Paul and Maplewood.
- 17. Participating in the Progress for Regional Opportunity (Corridors of Opportunity).

Please feel free to contact Timothy Mayasich at 651-266-2762 if you have any questions or require additional information.


Sincerely,

Rafael E. Ortega, Chair

TABLE OF CONTENTS

2014 - 2015 Ramsey County Regional Railroad Authority Approved Budget Appropriations

| | <u>Page</u> |
|---|-------------|
| Mission Statement | 1 |
| Resolution of adoption | 3 |
| Budget | 5 |
| Critical Success Indicator & Performance Measures | 15 |



DEPARTMENT MISSION

REGIONAL RAILROAD AUTHORITY

Providing effective and efficient transit alternatives for Ramsey County and surrounding regions.

DEPARTMENT VISION AND DIRECTION

The RCRRA will develop the Union Depot into a multi-modal transit and transportation hub as a sustainable facility that offers a vast array of modal choices as well as a vibrant meeting place for the public that will include commercial activity, programmed events, and a showcase for artists and other vendors. The RCRRA will also continue to pursue advancement of its various corridor studies currently underway in order to continue expanding transit options for residents of Ramsey County. Realization of these corridors will bring the Union Depot vision to fruition by bringing in more people to utilize the facility.

PROGRAMS / SERVICES

Ramsey County Regional Railroad Authority is comprised of the seven elected Ramsey County Commissioners.


The Ramsey County Regional Railroad Authority recognizes the importance of transit to the mobility of people in the county and its importance in maintaining a strong economy in the county. For those reasons, the Railroad Authority plans, advocates, designs, communicates, educates, coordinates, implements, operates, preserves and funds transit options in Ramsey County.

The Ramsey County Regional Railroad Authority performs its activities to address the needs for mobility, improved transportation affordability, mitigation of traffic congestion, enhanced environmental quality and recognizes the economic health of the county depends on accessibility to jobs, services and recreation.

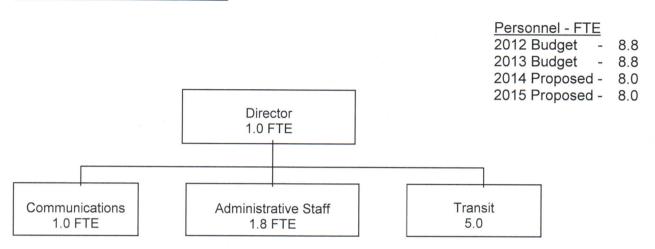
CRITICAL SUCCESS INDICATORS

A variety of safe and effective transportation options are accessible and safe for users of all abilities and incomes.

Transit and transportation investments support economic growth and stability and minimize resource impacts and pollution.



2013 ORGANIZATION CHART



RESOLUTION

Board of Ramsey County Regional Railroad Authority

Date: <u>December 17, 2013</u> No.: <u>R13-43</u>

WHEREAS, The Ramsey County Regional Railroad Authority was organized by Resolution 87-230, April 20, 1987, Board of Ramsey County Commissioners, pursuant to Minnesota Statutes, 1986, Chapter 398A, as a political subdivision and local government unit of Minnesota, to exercise thereunder part of the sovereign power of the state; and

WHEREAS, The Ramsey County Regional Railroad Authority adopted the County's plan to develop and implement two year budgets beginning in 2006; and

WHEREAS, The Director of the Ramsey County Regional Railroad Authority, on September 10, 2013, submitted the 2014 – 2015 Proposed Budget and 2014 tax levy of \$19,053,307; and

WHEREAS, The Truth in Taxation Law requires the Ramsey County Regional Railroad Authority to certify a maximum net tax levy to the County Auditor on or before September 15; and

WHEREAS, The Ramsey County Regional Railroad Authority certified a maximum net tax levy of \$19,053,307 for 2014 by Resolution R13-29, on September 10, 2013, to finance the 2014 budget; and

WHEREAS, The Ramsey County Regional Railroad Authority wishes to continue to improve access to transit services in the region with other agencies, including the Metropolitan Council and other county regional railroad authorities; Now, Therefore, Be It

RESOLVED, The Ramsey County Regional Railroad Authority hereby approves the 2014 budget of \$29,868,241; an increase of \$9,367,952, or 4.6%, from the adjusted 2013 budget of \$20,500,289; and Be It Further

RESOLVED, The Ramsey County Regional Railroad Authority hereby approves the 2015 budget of \$22,450,735; a decrease of \$7,417,506, or 2.5%; and Be It Further

RESOLVED, The Ramsey County Regional Railroad Authority hereby approves that there be and hereby is levied in the year 2014 to be collected in the year 2014, a levy on all taxable properties in Ramsey County of \$19,053,307, a decrease of \$885,504, or 4.4% as summarized below:

RESOLUTION

Board of Ramsey County Regional Railroad Authority

Date: December 17, 2013

No.: R13-43

| | RCRRA Operations | CIP | Debt Service | 2014 RCRRA Total |
|---|--|---|--|---|
| Gross Budget Less – Revenues Subtotal Less – Fund Balance Subtotal Plus – Estimated Tax Delinquency | \$ 11,777,624 - 1,427,584 \$ 10,350,041 + 10,350,041 + 207,001 | \$ 14,465,617 \$ 14,465,617 - 9,867,562 \$ 4,598,055 + 91,961 | \$ 3,625,000 \$ 3,625,000 - \$ 3,625,000 + 181,250 | \$ 29,868,241 - 1,427,584 \$ 28,440,657 - 9,867,562 \$ 18,573,095 \$ 480,212 |
| Total Tax Levy | \$ 10,557,041 | \$ 4,690,016 | \$ 3,806,250 | \$19,053,307 |

STATE OF MINNESOTA; COUNTY OF RAMSEY)) SS.

I, Timothy A. Mayasich, Director—Ramsey County Regional Railroad Authority, do hereby certify that the foregoing is a true and correct copy of the Resolution R13-43, adopted by the Ramsey County-Regional Railroad Authority on December 17, 2013.

Timothy A. Mayasich, Director

Ramsey County Regional Railroad Authority

Ramsey County Regional Railroad Authority


Toni Carter X Absent

Blake Huffman Absent

Mary Jo McGuire X
Rafael Ortega X
Victoria Reinhardt X
Janice Rettman X
Jim McDonough X

Jim McDonough, Chair

Blake Huffman, Secretary



RAMSEY COUNTY REGIONAL RAILROAD AUTHORITY

| | - | 0 === | | | | |
|----|-----|-------|---------|-----|-----------|--------------|
| RI | 111 | GE: | 111 | лпл | Λ | \mathbf{v} |
| | | | | | | |

| | 2012 | 2013 | 2014 | 2015 |
|-----------------------------------|------------|------------|-------------|-------------|
| | Actual | Approved | Approved | Approved |
| Expenditure/Appropriation | 63,395,561 | 20,500,289 | 29,868,241 | 22,450,735 |
| Revenue/Estimated Revenue | 52,197,988 | 1,062,456 | 1,427,584 | 1,882,638 |
| Fund Balance | 8,311,791 | 24,159 | (9,867,562) | (1,959,953) |
| RCRRA Tax Levy | 19,460,831 | 19,461,992 | 18,573,095 | 18,608,144 |
| Allowance for Uncollectible Taxes | 477,980 | 476,819 | 480,212 | 581,563 |
| Total RCRRA Tax Levy | 19,938,811 | 19,938,811 | 19,053,307 | 19,189,707 |


Inc/(Dec) from Previous Year % Inc/-Dec from Previous Year

Inc/(Dec) for 2 Years % Inc/-Dec for 2 Years

TAX I EVY SUMMARY BY BUDGET

| TAX LEVY SUMMARY BY BUDGET | | | | |
|--------------------------------------|------------|------------|-------------|--------------|
| | 2012 | 2013 | 2014 | 2015 |
| | Actual | Approved | Approved | Approved |
| OPERATING BUDGET | | | | |
| Total Expenditure/Appropriation | 2,861,863 | 8,632,289 | 11,777,624 | 12,170,735 |
| Total Revenue/Estimated Revenue | 108,152 | 1,062,456 | 1,427,584 | 1,732,638 |
| Fund Balance | - | - | _ | |
| Operating Tax Levy | 2,753,711 | 7,569,833 | 10,350,040 | 10,438,097 |
| Allowance for Uncollectible Taxes | 67,466 | 185,461 | 207,001 | 208,762 |
| Total Operating Tax Levy | 2,821,177 | 7,755,294 | 10,557,041 | 10,646,859 |
| Inc/(Dec) from Previous Year | | | 2,801,747 | 89,818 |
| % Inc/-Dec from Previous Year | | | 36.1% | 0.9% |
| , and becausing reviews real | | | 00.170 | 0.070 |
| Inc/(Dec) for 2 Years | | | | 2,891,565 |
| % Inc/-Dec for 2 Years | | | | 37.3% |
| | | | | |
| | 2012 | 2013 | 2014 | 2015 |
| | Actual | Approved | Approved | Approved |
| CAPITAL PROJECTS | | | | |
| Total Capital Projects Appropriation | 60,485,165 | 11,700,000 | 14,465,617 | 3,300,000 |
| Total Revenue/Estimated Revenue | 52,089,836 | - | - | 150,000 |
| Fund Balance | 8,311,791 | 24,159 | (9,867,562) | (1,959,953) |
| Capital Tax Levy | 16,707,120 | 11,724,159 | 4,598,055 | 1,190,047 |
| Allowance for Uncollectible Taxes | 409,324 | 287,242 | 91,961 | 23,801 |
| Total Capital Tax Levy | 17,116,444 | 12,011,401 | 4,690,016 | 1,213,848 |
| | | | | |
| Inc/(Dec) from Previous Year | | | (7,321,385) | (3,476,168) |
| % Inc/-Dec from Previous Year | | | -61.0% | -74.1% |
| Inc/(Dec) for 2 Years | | | | (10,797,553) |
| % Inc/-Dec for 2 Years | | | | -89.9% |
| | | | | |


| | 2012 | 2013 | 2014 | 2015 |
|-----------------------------------|--------|----------|-----------|-----------|
| | Actual | Approved | Approved | Approved |
| DEBT SERVICE | | | | |
| Total Debt Service payments | 48,533 | 168,000 | 3,625,000 | 6,980,000 |
| Total Revenue/Estimated Revenue | - | - | - | - |
| Fund Balance | | | | |
| Debt Service Tax Levy | 48,533 | 168,000 | 3,625,000 | 6,980,000 |
| Allowance for Uncollectible Taxes | 1,189 | 4,116 | 181,250 | 349,000 |
| Total Debt Service Tax Levy | 49,722 | 172,116 | 3,806,250 | 7,329,000 |
| Inc/(Dec) from Previous Year | | - | 3,634,134 | 3,522,750 |
| % Inc/-Dec from Previous Year | | - | 2111.4% | 92.6% |
| Inc/(Dec) for 2 Years | | | | 7,156,884 |
| % Inc/-Dec for 2 Years | | | | 4158.2% |



RAMSEY COUNTY REGIONAL RAILROAD AUTHORITY

EXPENDITURE/APPROPRIATION SUMMARY BY DIVISION

| | | 2012 | 2013 | 2014 | 2015 |
|----------|--|---------------------|-----------|------------|--------------------|
| Code | Title | Actual | Approved | Approved | Approved |
| | ING BUDGET | 4 705 007 | 4 540 004 | 1 000 510 | 1 750 455 |
| 150101 | Regional Railroad Administration | 1,705,637 | 1,516,964 | 1,609,516 | 1,752,455 |
| 150201 | Central Corridor | 159,321 | 67,000 | 48,500 | 7 602 000 |
| 150301 | Union Depot | 726,778 | 5,279,240 | 7,781,071 | 7,682,888 2,500 |
| 150401 | Diagonal Property - Roseville | 428 | 5,000 | 2,500 | |
| 150402 | NE Corridor Maintenance Kellogg to Beam | 55,465 | 72,485 | 76,237 | 77,992 |
| 150501 | Rush Line Corridor | 8,504 | 298,200 | 145,800 | 45,300 |
| 150601 | Red Rock Corridor | 21,594 | 38,800 | 88,200 | 87,600 |
| 150701 | Robert Street Corridor | 2,847 | 225,800 | 274,200 | 322,600 |
| 150801 | Gateway Corridor | 154,296 | 798,200 | 147,050 | 95,900 |
| 150901 | Passenger Rail | 26,993 | 298,200 | 1,555,150 | 1,554,100 |
| 151001 | Riverview Corridor | - | 32,400 | 49,400 | 549,400 |
| | | | | | |
| | Total Expenditure/Appropriation RCRRA | 2,861,863 | 8,632,289 | 11,777,624 | 12,170,735 |
| REVENU | E/ESTIMATED REVENUE SUMMARY BY DIVISION | | | | |
| | | 2012 | 2013 | 2014 | 2015 |
| Code | Title | Actual | Approved | Approved | Approved |
| | ING BUDGET | | | | |
| 150101 | Regional Railroad Administration | 12,282 | 30,000 | 6,000 | 7,000 |
| 150301 | Union Depot | 70,122 | 1,018,056 | 1,406,184 | 1,709,238 |
| 150402 | NE Corridor Maintenance Kellogg to Beam | 24,726 | 14,000 | 15,000 | 16,000 |
| 150501 | Rush Line Corridor | 1,022 | 400 | 400 | 400 |
| | Total Revenue/Estimated Revenue | 108,152 | 1,062,456 | 1,427,584 | 1,732,638 |
| Fund Bal | ance | 4 _ | _ | - | |
| DCDD4 (| ODED ATIMO TAY LEVY SUBMIMADY | | | | |
| KCKKA (| OPERATING TAX LEVY SUMMARY | 2,753,711 | 7,569,833 | 10,350,040 | 10,438,097 |
| | Tax Levy Allowance for Uncollectible Tax | | 185,460 | 207,001 | 208,762 |
| | | 67,465 2,821,176 | 7,755,293 | 10,557,041 | 10,646,859 |
| | Net Tax Levy | 2,021,170 | 7,733,293 | 10,557,041 | 10,040,039 |
| | | | | | |
| | Inc/(Dec) from Previous Year | | | 2,801,748 | 89,818 |
| | % Inc/-Dec from Previous Year | | | 36.1% | 0.9% |
| | 70 IIIG-DECHOIII FIEVIOUS TEAT | | | 30.170 | 0.570 |
| | Inc/(Dec) for 2 Years | | | | 2,891,566 |
| | % Inc/-Dec for 2 Years | | | | 37.3% |
| | /0 IIIG/-DEC IOI 2 TEATS | | | | 01.070 |



RAMSEY COUNTY REGIONAL RAILROAD AUTHORITY 17801 - CAPITAL PROJECTS

EXPENDITURE/APPROPRIATION SUMMARY BY DIVISION


| | | 2012 | 2013 | 2014 | 2015 |
|-----------|------------------------|------------|------------|------------|--------------|
| Code | Title | Actual | Approved | Approved | Approved |
| CAPITAL | . PROJECTS | | | 2 | |
| 150280 | Central Corridor PE | 11,200,217 | 11,200,000 | 13,665,617 | - |
| 150380 | Union Depot | 49,284,948 | , | - | - |
| 150480 | Property Acquisition | - | 500,000 | 500,000 | 500,000 |
| 150580 | Rush Line DEIS | - | - | - | 1,500,000 |
| 150880 | Gateway Corridor PE | - | _ = - | - | 1,000,000 |
| 15XXX | Capital Reserves | - | - | 300,000 | 300,000 |
| | Total Capital Projects | 60,485,165 | 11,700,000 | 14,465,617 | 3,300,000 |
| | | | | | × |
| Inc/(Dec) | from Previous Year | | | 2,765,617 | (11,165,617) |
| % Inc/-De | ec from Previous Year | | | 23.6% | (1) |
| Inc/(Dec) | for 2 Years | | | | (8,400,000) |
| % Inc/-De | ec for 2 Years | | | | -71.8% |

REVENUE/ESTIMATED REVENUE SUMMARY BY DIVISION

% Inc/-Dec for 2 Years

| KEVENU | E/E3 TIMATED REVENUE 30 MIMART DT | DIVISION | | | |
|-----------|-----------------------------------|------------|------------|-------------|--------------|
| | | 2012 | 2013 | 2014 | 2015 |
| Code | Title | Actual | Approved | Approved | Approved |
| CAPITAL | . PROJECTS | | | | |
| 150380 | Participation - Construction | 19,946 | - | - | |
| 150380 | Participation - Other | 53,668 | - | - | - |
| 150380 | Special Projects - Federal | 32,008,486 | - | | - |
| 150380 | Rocover - Current Years Expense | 7,736 | . = | - | - |
| 150380 | Proceeds from Commercial Loan | 20,000,000 | - | | - |
| 150580 | Participation - Other | - | - | | 150,000 |
| | Total Capital Projects | 52,089,836 | _ | - | 150,000 |
| Inc/(Dec) | from Previous Year | | | - | 150,000 |
| , | ec from Previous Year | | | N/A | N/A |
| Inc/(Dec) | for 2 Years | | | | 150,000 |
| , | ec for 2 Years | | | | N/A |
| RCRRA (| CAPITAL TAX LEVY SUMMARY | | | | |
| | Subtotal Capital Budget Levy | 8,395,329 | 11,700,000 | 14,465,617 | 3,150,000 |
| | Fund Balance | 8,311,791 | 24,159 | (9,867,562) | (1,959,953) |
| | Tax Levy | 16,707,120 | 11,724,159 | 4,598,055 | 1,190,047 |
| | Allowance for Uncollectible Tax | 409,324 | 287,242 | 91,961 | 23,801 |
| | Net Tax Levy | 17,116,444 | 12,011,401 | 4,690,016 | 1,213,848 |
| | | | | | |
| | Inc/(Dec) from Previous Year | | | (7,321,385) | (3,476,168) |
| | % Inc/-Dec from Previous Year | | | -61.0% | -74.1% |
| | Inc/(Dec) for 2 Years | | | | (10,797,553) |

-89.9%



RAMSEY COUNTY REGIONAL RAILROAD AUTHORITY 16801-840401 - RCRRA DEBT SERVICE

EXPENDITURE/APPROPRIATION SUMMARY

| | | 2012 | 2013 | 2014 | 2015 |
|--------|-----------------------------------|--------|----------|-----------------|-----------|
| Code | Title | Actual | Approved | Approved | Approved |
| 424605 | Interest | 48,533 | 168,000 | 365,000 | 280,000 |
| 491701 | Principal | - | - | 3,260,000 | 6,700,000 |
| | Total Expenditures/Appropriations | 48,533 | 168,000 | 3,625,000 | 6,980,000 |
| | | | | | |
| | Inc/(Dec) from Previous Year | | | 3,457,000 | 3,355,000 |
| | % Inc/(Dec) from Previous Year | | | 2057.7% | 92.6% |
| | | | | | |
| | Inc/(Dec) for 2 Years | | | | 6,812,000 |
| | % Inc/-Dec for 2 Years | | | | 4054.8% |

REVENUE/ESTIMATED REVENUE SUMMARY

| Code | Title | 2012 Actual | 2013 Approved | 2014 Approved | 2015 Approved |
|-------|---|----------------|------------------|----------------------|----------------------|
| 0000 | Revenue/Estimated Revenues | - | - | - | |
| | Total Revenues/Estimated Revenues | - | - | - | - |
| | | | | | |
| | Inc/(Dec) from Previous Year | | | - | |
| | % Inc/(Dec) from Previous Year | | | N/A | N/A |
| | Inc/(Dec) for 2 Years | | | · - | - |
| | % Inc/-Dec for 2 Years | | | N/A | N/A |
| RCRRA | DEBT SERVICE TAX LEVY | | | | |
| | Tax Levy | 48,533 | 168,000 | 3,625,000 | 6,980,000 |
| | Allowance for Uncollectible Taxes | 1,189 | 4,116 | 181,250 | 349,000 |
| | Total Tax Levy | 49,722 | 172,116 | 3,806,250 | 7,329,000 |
| | Inc/(Dec) from Previous Year % Inc/(Dec) from Previous Year | | | 3,634,134 2111.4% | 3,522,750 92.6% |
| | Inc/(Dec) for 2 Years % Inc/-Dec for 2 Years | | | | 7,156,884 4158.2% |


PERSONNEL SUMMARY BY DIVISION

RAMSEY COUNTY REGIONAL RAILROAD AUTHORITY

| | 2012 | 2013 | 2014 | 2015 |
|-------------------------------|--------|----------|----------|----------|
| Permanent FTE | Budget | Approved | Approved | Approved |
| Director | 1.00 | 1.00 | 1.00 | 1.00 |
| Administrative Secretary II | 1.00 | 1.00 | 1.00 | 1.00 |
| Senior Transportation Planner | 1.00 | 1.00 | 1.00 | 1.00 |
| Transit Project Manager | 1.00 | 1.00 | 1.00 | 1.00 |
| Administrative Assistant III | 0.80 | 0.80 | 1.00 | 1.00 |
| Public Information Associate | 1.00 | 1.00 | 0.00 | 0.00 |
| Engineer IV | 1.00 | 1.00 | 0.00 | 0.00 |
| Planning Specialist II | 1.00 | 1.00 | 1.00 | 1.00 |
| *Project Manager | 1.00 | 1.00 | 0.00 | 0.00 |
| Public Communications Manager | 0.00 | 0.00 | 1.00 | 1.00 |
| Real Estate Asset Manager | 0.00 | 0.00 | 1.00 | 1.00 |
| Total FTE | 8.80 | 8.80 | 8.00 | 8.00 |
| | | | (0.00) | |
| Inc/(Dec) from Previous Year | | | (0.80) | - |
| Inc/(Dec) for 2 Years | | | (0.80) | (0.80) |

Notes:

^{* -} Starred position.



PROGRAM / SERVICE ALLOCATION (2014 APPROVED)

| | Mand./ | | 2014 Approved | | | | | |
|--|--------------------------|--------|--|--|-----------------------------------|--------------------------------------|--|--|
| Program / Service | Discr. | | FTE's | Budget | Financing | Levy | | |
| Administration (RCRRA) | D | | 3.60 | 1,609,516 | 6,000 | 1,603,516 | | |
| Central Corridor | D | | 0.05 | 48,500 | - | 48,500 | | |
| Union Depot | D/M | | 2.00 | 7,781,071 | 1,406,184 | 6,374,887 | | |
| Other Corridor Projects | D | | 2.25 | 2,338,537 | 15,400 | 2,323,137 | | |
| Capital Projects Union Depot Central Corridor Property Acquisition Rush Line DEIS Gateway Corridor PE Capital Reserves | D/M LO D D D | | 0.00 0.10 0.00 0.00 0.00 0.00 | 13,665,617 500,000 - - 300,000 | 9,867,562 - - - - | 3,798,055 500,000 - 300,000 | | |
| Debt Service | LO | | 0.00 | 3,625,000 | - | - | | |
| | | | | | | | | |
| | | | 8.00 | 29,868,241 | 11,295,146 | 18,573,095 | | |
| SUMMARY | | Levy % | FTE's | Budget | Financing | Levy | | |
| Total Mandated | М - | 0.0% | 0.00 | - Duaget | - | - | | |
| Total Mandated/Discretionary | M/D | 0.0% | 0.00 | - | - | - | | |
| Total Discretionary/Mandated | D/M | 34.3% | 2.00 | 7,781,071 | 1,406,184 | 6,374,887 | | |
| Total Discretionary | D | 25.7% | 5.90 | 4,796,553 | 21,400 | 4,775,153 | | |
| Total Legal Obligations | LO | 40.0% | 0.10 | 17,290,617 | 9,867,562 | 7,423,055 | | |
| | | | 8.00 | 29,868,241 | 11,295,146 | 18,573,095 | | |
| 2013 Approved Budget Inc/(Dec) from 2013 Year % Inc/(Dec) from 2013 Year | | | 8.80 (0.8) -9.1% | 20,500,289 9,367,952 45.7% | 1,038,297 10,256,849 987.9% | 19,461,992 (888,897) -4.6% | | |

PROGRAM / SERVICE ALLOCATION (2014 APPROVED) CHANGE FROM 2013 BUDGET

| | | Change from 2013 Budget | | | | | | |
|---|------------------------|-------------------------------------|--------------------------|---------------------------------------|--|--|--|--|
| Program / Service | FTE's | Budget | Financing | Levy | | | | |
| Administration (RCRRA) | (1.52) | 92,552 | (24,000) | 116,552 | | | | |
| Central Corridor | (0.03) | (18,500) | - | (18,500) | | | | |
| Union Depot | 1.41 | 2,501,831 | 388,128 | 2,113,703 | | | | |
| Other Corridor Projects | 0.83 | 569,452 | 1,000 | 568,452 | | | | |
| Capital Projects | | | | | | | | |
| Union Depot Central Corridor Property Acquisition Rush Line DEIS Gateway Corridor PE Capital Reserves | 0.00 (1.49) 0.00 | 2,465,617 - - - 300,000 | 9,891,721 - - - | (7,426,104) - - - 300,000 | | | | |
| Debt Service | 0.00 | 3,457,000 | - | 3,457,000 | | | | |
| Inc(Dec) from 2013 Year | (0.80) | 9,367,952 | 10,256,849 | (888,897) | | | | |
| % Inc(Dec) from 2013 Year | -9.1% | 45.7% | 987.9% | -4.6% | | | | |


PROGRAM / SERVICE ALLOCATION (2015 APPROVED)

| | Mand./ | | 2015 Approved | | | | |
|-------------------------|--------|-------|---------------|-----------|------------|--|--|
| Program / Service | Discr. | FTE's | Budget | Financing | Levy | | |
| | | 0.05 | 4 750 455 | 7.000 | 4 745 455 | | |
| Administration | D | 3.65 | 1,752,455 | 7,000 | 1,745,455 | | |
| Central Corridor | D | 0.00 | _ | · . | | | |
| Union Depot | D/M | 2.00 | 7,682,888 | 1,709,238 | 5,973,650 | | |
| Other Corridor Projects | D | 2.15 | 2,735,392 | 16,400 | 2,718,992 | | |
| Capital Projects | | | | | | | |
| Union Depot | D/M | 0.00 | | | - | | |
| Central Corridor | LO | 0.00 | | - | - | | |
| Property Acquisition | D | 0.00 | 500,000 | - | 500,000 | | |
| Rush Line DEIS | D | 0.10 | 1,500,000 | 1,109,953 | 390,047 | | |
| Gateway Corridor PE | D | 0.10 | 1,000,000 | 1,000,000 | - | | |
| Capital Reserves | D | 0.00 | 300,000 | - | 300,000 | | |
| Debt Service | LO | 0.00 | 6,980,000 | _ | 6,980,000 | | |
| | | | | | | | |
| | | 8.00 | 22,450,735 | 3,842,591 | 18,608,144 | | |

| SUMMARY | | | | | | |
|--|-----|--------|-------|---------------------------|---------------------------|----------------------|
| | | Levy % | FTE's | Budget | Financing | Levy |
| Total Mandated | Μ | 0.0% | 0.00 | - | - | - |
| Total Mandated/Discretionary | M/D | 0.0% | 0.00 | - | - | - |
| Total Discretionary/Mandated | D/M | 32.1% | 2.00 | 7,682,888 | 1,709,238 | 5,973,650 |
| Total Discretionary | D | 30.4% | 6.00 | 7,787,847 | 2,133,353 | 5,654,494 |
| Total Legal Obligations | LO | 37.5% | 0.00 | 6,980,000 | - | 6,980,000 |
| | | | 8.00 | 22,450,735 | 3,842,591 | 18,608,144 |
| 2014 Approved Budget Inc/(Dec) from 2014 Year | | | 8.00 | 29,868,241 (7,417,506) | 11,295,146 (7,452,555) | 18,573,095 35,049 |
| % Inc/(Dec) from 2014 Year | | | 0.0% | -24.8% | -66.0% | 0.2% |

PROGRAM / SERVICE ALLOCATION (2015 APPROVED) CHANGE FROM 2014 APPROVED BUDGET

| | Change from 2014 Approved | | | |
|---|-----------------------------|---|-------------|--|
| Program / Service | FTE's | Budget | Financing | Levy |
| Administration (RCRRA) | 0.05 | 142,939 | 1,000 | 141,939 |
| Central Corridor | (0.05) | (48,500) | - | (48,500) |
| Union Depot | - | (98,183) | 303,054 | (401,237) |
| Other Corridor Projects | (0.10) | 396,855 | 1,000 | 395,855 |
| Capital Projects | | | | |
| Union Depot Central Corridor Property Acquisition Rush Line DEIS Gateway Corridor PE Capital Reserves | (0.10) - 0.10 0.10 | (13,665,617) - 1,500,000 1,000,000 | 150,000 | - (13,665,617) - 1,350,000 1,000,000 |
| Debt Service | - | 3,355,000 | 7 | 3,355,000 |
| Fund Balance | - | - | (7,907,609) | 7,907,609 |
| Inc(Dec) from 2014 Year | (0.00) | (7,417,506) | 7,452,555 | 35,049 |
| % Inc(Dec) from 2014 Year | 0.0% | -24.8% | 66.0% | 0.2% |



CRITICAL SUCCESS INDICATOR & PERFORMANCE MEASURES

A VARIETY OF TRANSIT AND TRANSPORTATION OPTIONS ARE ACCESSIBLE AND SAFE FOR USERS OF ALL ABILITIES AND INCOMES

PERFORMANCE MEASURES - HIGHLIGHTS

The Regional Railroad Authority is developing a multi-modal transit hub at the historic Union Depot. Construction began January 2011 and the project was substantially completed in December 2012.

The Union Depot will accommodate Amtrak, regional, inter-city, and para-transit buses, taxis, automobiles, bicycles, pedestrians, and the Central Corridor light rail line operations.


As other RCRRA corridor projects advance to construction, these lines will connect at the Union Depot, bringing in other modes of transit and transportation, such as commuter rail and high speed rail.

PERFORMANCE MEASURES

| | | 2011 | 2012 | 2013 | 2014 | 2015 |
|---|--|--------|--------|--------|----------|----------|
| # | Performance Measures | Actual | Actual | Actual | Estimate | Estimate |
| 1 | Number of modes available at the Union Depot | N/A | 6 | 8 | 9 | 9 |

PERFORMANCE MEASURES - DISCUSSION

1. The Union Depot Multi-modal transit hub will become the heart of future transportation in the east metro. In 2012, the Depot began serving inter-city, and para-transit buses, taxis, automobiles, bicycles and pedestrians. In 2013, the Depot began serving regional buses and will house and serve Amtrak later in the year. In 2014, the Central Corridor LRT line will open.



CRITICAL SUCCESS INDICATOR & PERFORMANCE MEASURES

TRANSIT AND TRANSPORTATION INVESTMENTS SUPPORT ECONOMIC GROWTH AND STABILITY AND MINIMIZE RESOURCE IMPACTS AND POLLUTION

PERFORMANCE MEASURES - HIGHLIGHTS

The Regional Railroad Authority is developing a multi-modal transit hub at the historic Union Depot. Construction began January 2011 and the project was substantially completed in December 2012.

Union Depot will be a hub for multiple modes of transit and transportation options, as well as a hub for programmed events including community activities, private gatherings, and a showcase for artists.

By developing Union Depot, other businesses in the region are allowed to compete with others globally by providing transit and transportation options.

PERFORMANCE MEASURES

| | | 2011 | 2012 | 2013 | 2014 | 2015 |
|---|--|--------|--------|--------|----------|----------|
| # | Performance Measures | Actual | Actual | Actual | Estimate | Estimate |
| 1 | Number of programmed events at the Union Depot | N/A | 7 | 100 | 300 | 450 |

PERFORMANCE MEASURES - DISCUSSION

1. Union Depot will become the living room of Ramsey County and be a catalyst for development of downtown St. Paul. Bringing people to Union Depot also brings them to other businesses downtown.